SAFETY ENHANCEMENT THROUGH SITUATION-AWARE USER INTERFACES

V. De Florio, C. Blondia

PATS research group, Universiteit Antwerpen & IBBT Middelheimlaan 1, 2020 Antwerp, Belgium vincenzo.deflorio@ua.ac.be

Keywords: Adaptive user interfaces, safety, human errors, situation awareness, human-computer interaction.

Abstract

Due to their privileged position halfway between the physical and the cyber universes, user interfaces may play an important role in preventing, tolerating, and learning from scenarios potentially affecting mission safety and the user's quality of experience. This vision is embodied here in the main ideas and a proof-of-concepts implementation of user interfaces that combine dynamic profiling with context- and situation-awareness and autonomic software adaptation.

1 Introduction

The user interface (UI) may be considered as the contact point between two "universes"-the physical universe of the user (let us refer to this universe as U) and the cyber universe where required computer services are executed (C). The UI is also the logical "place" where actions are selected and passed for execution in C. As well known U and C are very different from each other-in particular they have quite different notions of time, behaviours, actions, and quality of service. Despite so huge a difference, the consequences of the actions in C often reverberate in U-to the point that when the computer service is safety-critical failures or misinterpretations in C may induce catastrophic events in U possibly involving the loss of goods, capital, and even lives. As a matter of facts, the human factor is known as one of the major causes for system failures [2,15], and the UI is often the indirect player behind most interaction faults at the root of computer failures.

Due to its central role in the emergence of the user's quality of experience (QoE), the UI has been the subject of extensive research. As a result, current interfaces are adaptive, anticipative, personalized, and to some degree "intelligent" [3].

We believe that much more can be done beyond this already noteworthy progress. Thanks to its privileged position halfway between the user and the computer, we argue that the UI is well suited for hosting several non-functional tasks, including:

- Gathering contextual information from both sides of the activity spectrum.
- Deriving situational information about the current interaction processes.
- Producing logs of the knowledge accrued and situations unveiled.
- Executing corrective actions in U and C so as to mitigate the extent of the consequences of safety or security violations.

In this paper we propose an approach based on the above argument. This approach instruments a UI so as to produce a stream of atomic UI operations and their C-time of occurrence—such as the user typing a key at clock tick t₁ or selecting a widget at clock tick t₂. This stream is transcoded into a suitable form (we call it an "interaction code", or iCode for short) that can be logged for post-mortem analysis and/or used for run-time analysis, e.g. dynamically building or refining a model of U. Well-known techniques such as stereotypes, rules, hidden Markov models, or Bayesian intelligence [3] may then be used e.g. to characterize the expected, "normal" behaviour of a group of authorized "super users" of a safety critical system. When such behaviours would be represented in an adequate form, the UI could then be instructed to function as a sort of custom biometric sensor and recognize whether the current usability patterns correspond to one of these users. For instance, when a stereotype would change dynamically from that of a known user to a different one, this may signal the occurrence of several new situations, including:

- 1. The user is no more in command (e.g. due to stress, fatigue, drugs, or other external situations).
- 2. The user has changed (e.g. because a new person took control after the authorized person logged in, or because of a cyber attack).
- 3. The likely occurrence of a performance failures, i.e. a violation of an agreed-upon scheduling of events involving both **C** and **U**.

Correspondingly, UI may tolerate situations such as 1 and 2 by raising local/global alerts and/or shutting down critical functionality in the UI. The corresponding loss in availability or functionality would be the price to pay for the enhancement in safety. Detecting a loss of responsiveness jeopardising the real-time specifications of the service could be avoided by defining safe default actions to be taken autonomically when the probability of performance failures arise.

In this paper we present a prototypic demonstrator meant as a proof of feasibility for UI-based biometric sensors. Our system, embedded in a very simple Tcl/Tk [14] UI, is currently based on naïve rules able to detect a few QoE failures. When such simple context changes are detected, we show how our UI can take simple forms of autonomic adaptation during the system run-time. These adaptations may be used e.g. to adjust dynamically the privileges of the current user or request a new verification of the user's identity, which paves the way to full-fledged safety enforcement protocols.

This paper is structured as follows: in Sect. 2 we present the main assumptions and the basic elements of our approach. Section 3 deals with context collection and analysis – the foundation layer of our approach. Context and situation analysis and planning are the focus of Sect. 4. Section 5 briefly describes how adaptations are enacted. Our conclusions are finally summarized in Sect. 6.

2 Assumptions and Approach

Our approach is based on the classic steps of autonomic computing [9], specialised and *adapted* as follows:

- 1. *Collection* of the user-context, *viz.* all those U actions that result from expected and unexpected human-computer interaction, as well as their times of occurrence. Context collection may be interpreted as the perception layer of our approach [5].
- 2. *Context analysis*, that is analysis of the collected actions and times meant to derive simple knowledge about the behaviour and the state of the current user, and in particular some indication of the current QoE.
- 3. *Situation analysis and identification*, that we interpret here simply¹ as the analysis of multiple instances of the context knowledge derived in step 2 so as to detect the onset of complex high-level situations [17] requiring proper corrective responses. The term apperception is used in [5] to refer to both context and situation analysis.
- 4. *Planning* of corrective responses to the onset of situation or the detection of QoE losses. In practice, this step requires the definition of software evolutions matching the current situations and meant to optimize QoE and tolerate conditions threatening the mission design goals and the validity of the system assumptions [6]. Evolution engine is the term used in [4] to refer to a system's ability to plan corrective responses.
- 5. *Execution* of the selected software evolutions.

In what follows we introduce the solutions we adopted to implement the above five steps.

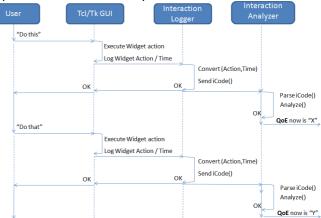


Figure 1. Sequence diagram of Collection and Analysis steps.

3 Context Collection and Analysis

The Context collection and analysis steps in our strategy are described via Fig. 1. Four main actors are portrayed therein: the user in U produces events by interacting with a Tcl/Tk graphical UI. In addition to its normal processing our UI executes an extra task transparently of the user: for each action being executed or activity being sensed, the UI requests an Interaction Logger to produce a string describing that action / activity and a time-stamp reporting the amount of milliseconds elapsed since a given epoch. We refer to such strings as to "the iCode". The iCode may be considered as a concise representation of UI events reflecting some of the use-time events. The choice of which events to reflect is an important design choice depending on technological, design, mission, and cost constraints and influencing the quality of the ensuing inferences, which are carried out by a component called Interaction Analyzer (IA). Aim of the IA is parsing the iCode-possibly producing a context knowledge base-and analysing the interaction e.g. looking for misbehaviours or other signs of non-optimal QoE. This analysis could for instance infer that the user e.g. is is experiencing difficulties in operating the system. Reactions to this could range from distress signals to fail-safe enforcement, or just be used by the UI itself to adjust autonomically its look-and-feel and features.

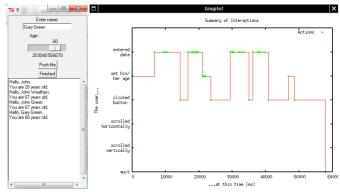


Figure 2. Summary of the interactions carried out through a simple Tcl/Tk UI.

¹ For a more general discussion of situation identification we refer the reader to [17].

A practical example of our *Collection & Context Analysis* strategy is shown in Fig. 2. The picture shows on the left hand side a snapshot from the interactions between a user and a Tcl/Tk UI. The right hand side picture is a summary of all interactions from the moment the UI is invoked until the user presses the "Finished" button. As can be seen, the ordinates represent a set of UI actions while the abscissas state the times of occurrence of those actions. In this particular example, the user first sets his age, then enters data, then clicks the "Push Me" button; after this, he edits data, sets age again, then clicks "Push Me"; and so forth. Timing is also quite as it could be expected by an average user, with sudden editing actions followed by periods of inactivity.

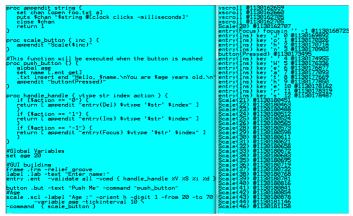


Figure 3. Excerpts from the source code and iCode of the UI shown in Fig. 2.

Figure 3 shows excerpts from the UI code and the iCode corresponding to the interactions of Fig. 2.

As anticipated in Fig. 1, a lexical analyser parses the iCode and executes one or more analyses (see Fig. 4). The nature and the extent of those analyses constitute a research topic in itself and are likely to link together as different a discipline as artificial intelligence, Bayesian intelligence, situation calculus, and temporal logic—to name just a few [3]. The ensuing results would then be reflected in several "biometric sensors" as described e.g. in [7,8]. Our preliminary results are based on two illustrative analyses shown in next section.

Xunion (char string[256]; int integer; long long_int;)	time:	'@' NUMBER { \$\$ = \$2:
Xtoken ERROR) ** = *2;
<pre>xtoken ACI_YSCROLL_ACI_XSCROLL_ACI_BUITON_ACI_SCALE_ACI_ENTR xtoken ENT_FOCUSIN_ENT_KEY xtoken ENT_FOCUSIN_ENT_KEY xtoken ENT_FOCUSIN_ENT_KEY xtoken SINARAPS</pre>	action:	ACT_YSCROLL_time { push(\$1, \$2); } ACT_XSCROLL_time
Action Honback Attype (integer) ACT_YSCROLL_ACT_XSCROLL_ACT_BUTTON_ACT_SCALE ACT_I Attype (integer) ANT_POCUS ATR_INSERT ATR_DELETE ATR_PRESSED ATR_EI Attype (integer) ENT_POCUSINENT_XEV Attype (integer) ENT_POCUSINENT_XEV Attype (integer) entry button pressed scale exit action	ENTRY XIT	<pre>bush(\$1, \$2); entry time { push(\$1, \$2); button_pressed time button_pressed time }</pre>
2(#include (stdio.h)		<pre>scale time { push(\$1, \$2); }</pre>
int verbose=0, error_flag;		;
Wdefine OK 1 Wdefine KO 0	entry_at	tr: ATR_FOCUS ATR_INSERT ATR_DELETE :
#define CARDSTACK 512	entry_ty	pe: ENT_FOCUSIN ENT_KEY ;
<pre>int actstack[CARDSTACK]; int timestack[CARDSTACK]; int sp=0; void push(int action, long time) (static long disp;</pre>	entry:	ACT_ENTRY '(' entry_attr ')' entry_type STRING NUMBER { } ;
<pre>timestack[sp] = (int) (time-disp);) % % % % % % % % % % % % % % % % % %</pre>	scale:	ACT_SCALE '(' NUMBER ')' { \$\$ = \$1; ;
xx Interaction: actions exit_action error (leave	button_p	<pre>ressed: ACT_BUTTON '(' ATR_PRESSED ')' { \$\$ = \$1; }</pre>
; ; ; ; ; ; ; ; ; ; ;	exit_act	; ion: ACT_BUTION '(' ATR_EXIT ')' time push(ACT_YSCROLL-1, \$5); analyze():
actions: action action ;		2

Figure 4. Excerpts from the iCode parser.

Analyses are carried out by functions that are called, one by one, at the end of the parsing phase. As mentioned already, various strategies may be employed, though the illustrative ones we used here are based on the inspection of two stacks of integer variables, called actstack and timestack and first shown in Fig. 4. These stacks are filled in during the lexical analysis in order to serialize iCode actions and their corresponding times of occurrence. By inspecting these stacks it is possible to detect several cases of discomfort or misuse. In what follows we describe three examples by means of excerpts from their source code (Fig. 5).

The first function in Fig. 5 checks whether the "Push Me" button had been pressed before any input entry had occurred. The second function checks whether multiple consecutive occurrences of the same action ("Push Me") are present in the stack. The third one measures the time gradient while typing in the input field. A typing rate of more than three characters per second is assumed to be senseless and associated with some source of distress. More complex analyses are likely to require more sophisticated temporal-related techniques— again, a matter in itself worth of research attention.

```
button pressed before any input was given */
t discomfort.detection_l (int *idx_entry, int *idx_button) { int i;
for (*idx_entry=i=0; i<sp; i++)
    if (actstack[i] == ACT_ENTRY) break;
    *idx_entry = i;
    for (*idx_button=i=0; i<sp; i++)
    if (actstack[i] == ACT_BUTTON) break;
    *idx_button = i;
}</pre>
 int
        *idx_button = i;
        if (*idx_button < *idx_entry) return KO;
          eturn OK
       bursts of button-pressed actions */
t discomfort_detection_2(int *index1, int *index2) { int i;
for (*index1=i=0; i<sp; i++)
    if (actstack[i] == ACT_BUTTON) break;
*index1 = i;
for (i++; i<sp; i++) if (actstack[i] != ACT_BUTTON) break;
*index2 = i;</pre>
 int
         if (*index2 - *index1 > 1) return KO;
         return OK;
        assesses next burst of "too fast" input actions */
Should be called as in
for (indl = 0; indl < sp; indl = ind2 +1)
res=discomfort_detection_3(&indl, &ind2, &burstime);
 1*
*/
#define FASTEST_AVG_ENTRY 330.0 /* more than three character per
second means distress */
int discomfort_detection_3(int *index1, int *index2, int *
burst_duration) { int i; float f;
        *burst_duration = 0;
for (i = *index1; i<sp; i++) if (actstack[i] == ACT_ENTRY) break;</pre>
        *index1 = i;
        for (i++; i<sp; i++) if (actstack[i] != ACT_ENTRY) break;</pre>
           index2
        *Index2 = 1;
if (*index2 == sp) return EOF;
        *burst_duration = timestack [*index2] - timestack [*index1];
if (*index2 - *index1 > 1) { // f = time gradiant
    f = (float) (*burst_duration) / (*index2 - *index1);
    if (f < FASTEST_AVG_ENTRY ) return KO;</pre>
         return OK:
```

Figure 5. Discomfort detection: Three examples.

Figure 6 and Fig. 7 provide a summary of the interactions during two runs of our Tcl/Tk interface, including three discomfort detections.

As mentioned before, discomfort detections may trigger corrective measures—for instance, a reshaping of the UI or a

request to reassert the user's identity. Such corrective measures should take other context properties into account, which could be represented as context models: sets of assumptions characterizing the context the UI is meant to be deployed in [6]. Context models could be as simple as a device model and consist of e.g. a screen's dimensions, or they could include complex assertions about the target user e.g. whether the user is impaired or not, or whether he or she is accustomed to computer technology or otherwise. The design of domain-specific context models should be conducted with domain experts—e.g., in the case of target user context models, by psychologists or sociologists able to capture and express the essence of what the target user would consider as positive QoE [3,16].

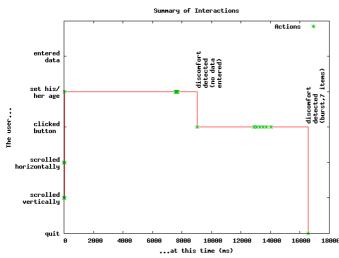


Figure 6. Summary of interactions, with two discomfort detections.

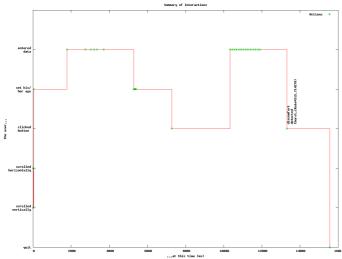


Figure 7. Summary of interactions, with a third type of discomfort detection. In this case during a burst of input actions the user typed in an average of 4.7 characters per second. As this is well above our threshold (3 chars/sec), a case of suspected discomfort is declared.

4 Analyses and Planning

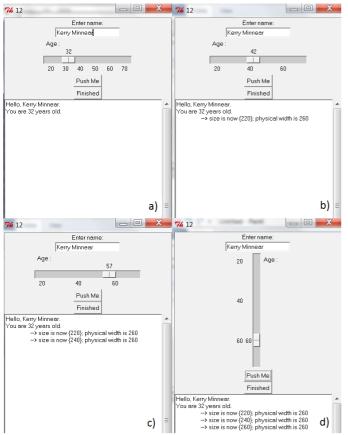
When the UI mission is confined to optimizing the current user's QoE, *Context analysis* may be sufficient to direct the ensuing *Planning* step. An example of this is described in Fig. 8, in which a simple UI adaptation is carried out to adjust optimally the size of a widget. In this case we made use of a simple technological context model—a screen size model: the screen size is assumed to be that of a hand-held device with a resolution of $260 \times H$ units and H > 260 units. The case is described in Fig. 8 and results in a progressive adjustment of a Scale widget [14]. Once the widget becomes too large to fit in horizontal mode, the UI is automatically adapted and the widget is set in vertical mode.

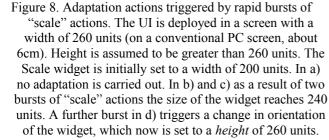
In some other cases Situation analysis and identification (SAI) as a higher level form of analysis may prove to be indispensable in order to take higher level decisions-such as those pertaining to system safety and security. In fact SAI allows C or UI events and states to be put in relation with complex U situations. A thorough discussion on this situation identification and related techniques may be found in [17]. A simple example of this is the use of rules stating the onset of U situations after the occurrence of multiple UI events-for instance, situation s_1 = "User is likely to have changed" may be declared after a given number of consecutive erroneous or senseless sequences of UI operations. Another example would be situation $s_2 =$ "User is likely to have been taken over by a computer". Once situations such as s_1 or s_2 are declared, the Planning and Execution steps enforce some form of corrective adaptation of the UI meant to guarantee the integrity of the mission. An example of this is shown in Fig. 9. In this case the onset of situation s_1 triggers a temporary disabling of functionality of the UI until the user has reentered his or her credentials. Other forms of protection may involve raising alarms when suspicion periods are started and producing "black-box"-like logs of activities for off-line analysis of the performance of the operators. Protection against situations such as s_2 may involve different strategies e.g. a request to solve a CAPTCHA [1].

5 The Execution Step

When embedded in a UI, execution requires an evolution of the structure and functions of the user interface. In our prototypic implementation this is carried out by embedding the analysis in the UI itself (cf. Fig. 10), which of course means intertwining functional and adaptation concerns.

Another approach we carried out involved a Java UI that was serialized, evolved, and then reloaded to execute the planned adaptations. This allowed a straightforward implementation of what we refer to as *widget paging*—a technique that manages the widgets in a UI similarly to memory pages in virtual memory. In so doing the screen space is allocated to widgets, with the least frequently used widgets removed from the screen. Figure 11 shows an experiment with a winner-takes-all strategy—the most frequently used widget taking all the screen space.

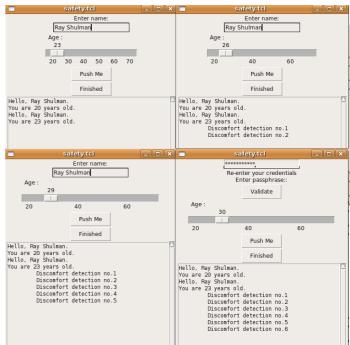


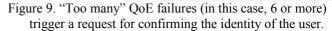


Extensively used in software adaptation, aspect orientation [13] is a well-known technique that can be used to achieve effectively separation of design concerns in the *Execution* step of our approach. Aspects allow adaptation logics to be modularized as individually deployable units that can be directly weaved in the application business logics either offline or during the run-time [12], which makes aspect orientation an ideal tool to realize systems such as the one reported in this paper. One major drawback is that it calls for specific linguistic support, which is not available e.g. for Tcl/Tk. An interesting alternative is given by Transformer, a Java / OSGi framework for adaptation behaviour composition that dynamically selects and merges reusable and adaptation modules in function of the current context [10,11,12]. Finally, the Execution step may be realized as callbacks on so-called reflective and refractive variables [7,8].

6 Conclusions

Human errors are at the core of many a catastrophic failure. Such errors often take place behind a user interface, which usually is the inert witness of behaviours and situations that, when correctly understood, could trigger actions to mitigate the extent and severity of those failures—if not tolerate them. By making user interfaces aware of those dynamic situations and context changes we argued that it may be possible to enhance at the same time system safety, usability, and quality of experience. In this paper we have introduced the main concepts and a prototypic implementation of user interfaces compliant to this vision and coupling dynamic profiling [3], situation awareness [17], and autonomic computing [9].





proc react {} { global sz

```
global phy_w
# add "Exit" to a temporary copy of "foo.txt"
exec cp foo.txt footmp.txt
set chan [open footmp.txt a]
puts $chan "button(Exit) @[clock clicks -milliseconds]"
close $chan
set rv [ catch { exec anagui < footmp.txt } msg ]
# .txt insert end "\t--> Script returned {$msg}\n"
set msg [ string trimleft $msg ]
set msg [ string range $msg 0 0]
# .txt insert end "\t--> trimmed return value {$msg}\n"
if { $msg == "8" } {
.....
```

Figure 10. Trivial way to enact the *Execution* step: procedure react is called each time a context change is detected.

Despite the simplistic design of our proof of concepts, our system already allows several behaviours to be tracked turning a user interface into a simple and cheap usability and biometric sensor. When coupled with a framework such as Transformer [10,11,12] our system may also allow the computer system to be reshaped after the dynamic model of

the current user, preventing unnecessary or unsafe functionality to be "unloaded" from both the system and the user interface. This may also be used to produce "big data" about the usability of computer services and tell enterprises what features are the most desired or the most despised in their products. Yet another by-product could be the realisation of design-for-all interfaces based on a WYSIWYE ("what you see is what you expect") principle.

Many issues still remain open – in particular our monitoring system is currently a single-point-of-failure, analyses are still very limited, and current experiments have only been carried out with very simple user interfaces. Such open issues are part of our future research directions.

Acknowledgements

This work is partially funded by the Flemish Interdisciplinary Institute for Broadband Technology (IBBT).

References

- [1] W. Al-Sudani, A. Gill, C. Li, J. Wang, F. Liu. "Protection through Intelligent and Multimedia Captchas", *Int.l Journal of Adaptive, Resilient and Autonomic Systems*, **3** (2), pp. 44–58, (April–June 2012).
- [2] A. B. Brown, D. A. Patterson. "To Err is Human", Proceedings of the 1st Workshop on Evaluating and Architecting System dependability (EASY '01), (2001).
- [3] M. Chevalier, C. Julien, C. Soulé. "User models for adaptive information retrieval on the web: Towards an interoperable and semantic model", *Int.l J. of Adaptive, Resilient & Autonomic Systems*, 3 (3), pp.1–19, (2012).
- [4] V. De Florio. "Robust-and-evolvable Resilient Software Systems: Open Problems and Lessons Learned", Proc. of the 8th workshop on Assurances for Self-Adaptive Systems (ASAS 2011), Szeged, Hungary,(2011).
- [5] V. De Florio. "On the role of perception and apperception in ubiquitous and pervasive environments", Proc. of the 3rd Workshop on Service Discovery and Composition in Ubiquitous and Pervasive Environments (SUPE'12), Ontario, Canada, (2012).

- [6] V. De Florio. "Software Assumptions Failure Tolerance: Role, Strategies, and Visions", in *Architecting Dependable Systems*, 7, LNCS, Springer, (2010).
- [7] V. De Florio, C. Blondia. "Reflective and Refractive Variables: A Model for Effective and Maintainable Adaptive-and-Dependable Software", Proc. of the 33rd Conference on Software Engineering and Advanced Applications (SEAA 2007), Lübeck, Germany, (2007).
- [8] V. De Florio, C. Blondia. "System Structure for Dependable Software Systems", Proc. of the 11th Int.l Conf. on Computational Science and Its Applications (ICCSA 2011), LNCS, 6784, Springer, (2011).
- [9] J. O. Kephart, D. M. Chess. "The vision of autonomic computing", *Computer*, 36, pp. 41–50, (2003).
- [10] N. Gui et al. "ACCADA: A Framework for Continuous Context-Aware Deployment and Adaptation", Proc. of the 11th Int.l Symp. on Stabilization, Safety, and Security of Distributed Systems, (SSS 2009), Lyon, France, LNCS, 5873, Springer, pp. 325–340, (2009).
- [11] N. Gui, V. De Florio, C. Blondia. "Toward architecturebased context-aware deployment and adaptation", J. Syst. Software, 84 (2), pp. 185–197, (2011).
- [12] N. Gui, V. De Florio. "Transformer: an adaptation framework with contextual adaptation behavior composition support", *Software: Practice & Experience*, Wiley, (to appear), (2012).
- [13] G. Kiczales et al. "Aspect-oriented Programming", Proc. of the European Conf. on Object-Oriented Programming (ECOOP), LNCS, **1241**, Springer, (1997).
- [14] J. K. Ousterhout, K. Jones. "Tcl and the Tk Toolkit", 2nd edition, Addison-Wesley, Reading, MA, (2009).
- [15] D. Patterson, A. Brown et al. "Recovery oriented computing (ROC): Motivation, definition, techniques, and case studies", Tech. Report, UCB/CSD-02-1175, EECS Dept., Univ. of California, Berkeley, (2002).
- [16] B. Shapira, P. Shoval, U. Hanani. "Stereotypes in information filtering systems", *Information Processing* & Management, 33 (3), pp. 273–278, (1997).
- [17] J. Ye, S. Dobson, S. McKeever. "Situation identification techniques in pervasive computing: A review", *Pervasive and Mobile Computing*, 8 (1), pp. 36–66, (2012).

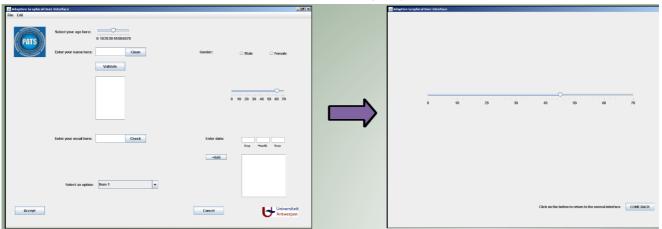


Figure 11. Widget paging with a single widget: the screen is temporarily allocated to the single widget the user focuses his or her attention to. At any time the user can restore the original structure by clicking a button.